Audiocast February 10, 2022

## JOUNI TOIJALA, CEO **ROBIN PULKKINEN, CFO**

# 2021: An excellent year of strong and profitable growth



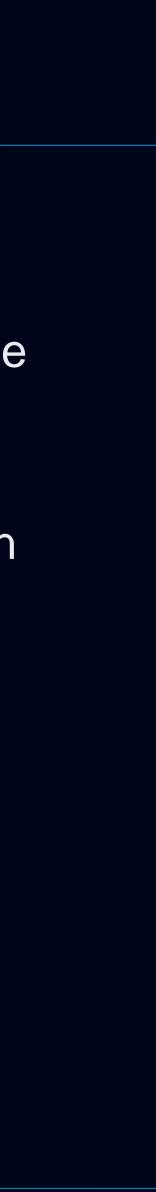
of any Revenio's shares.

independent financial adviser.

estimates may change in the event of significant changes in general economic conditions.

# Disclaimer

- This presentation does not constitute an invitation to underwrite, subscribe for, or otherwise acquire or dispose
- Revenio's past performance is no guide to future performance, and persons needing advice should consult an
- This presentation contains statements that are estimates based on the management's best knowledge at the time they were made. For this reason, they involve a certain amount of inherent risk and uncertainty. The

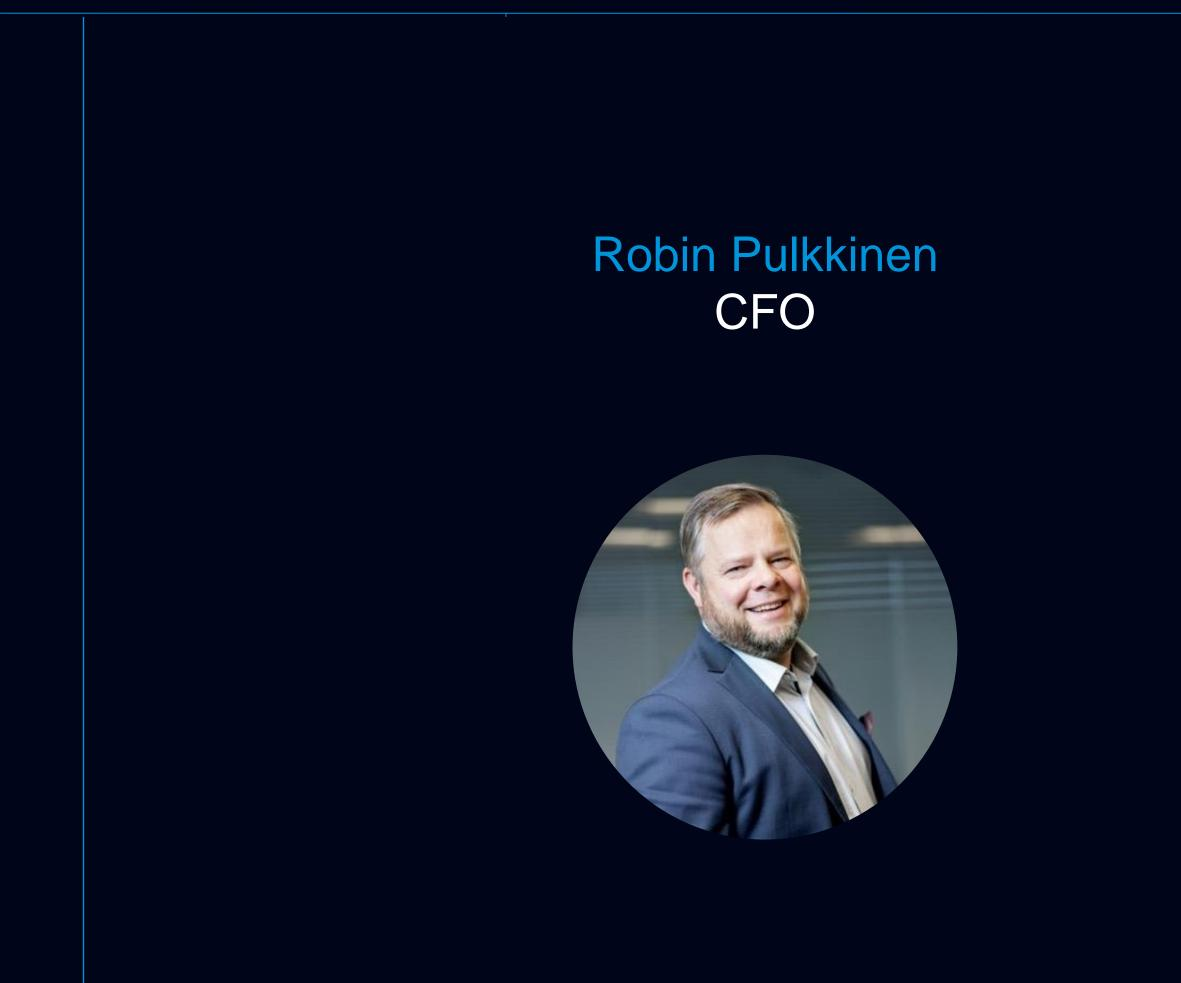




# We aspire to keep the wonderful world visible for all

### Jouni Toijala CEO



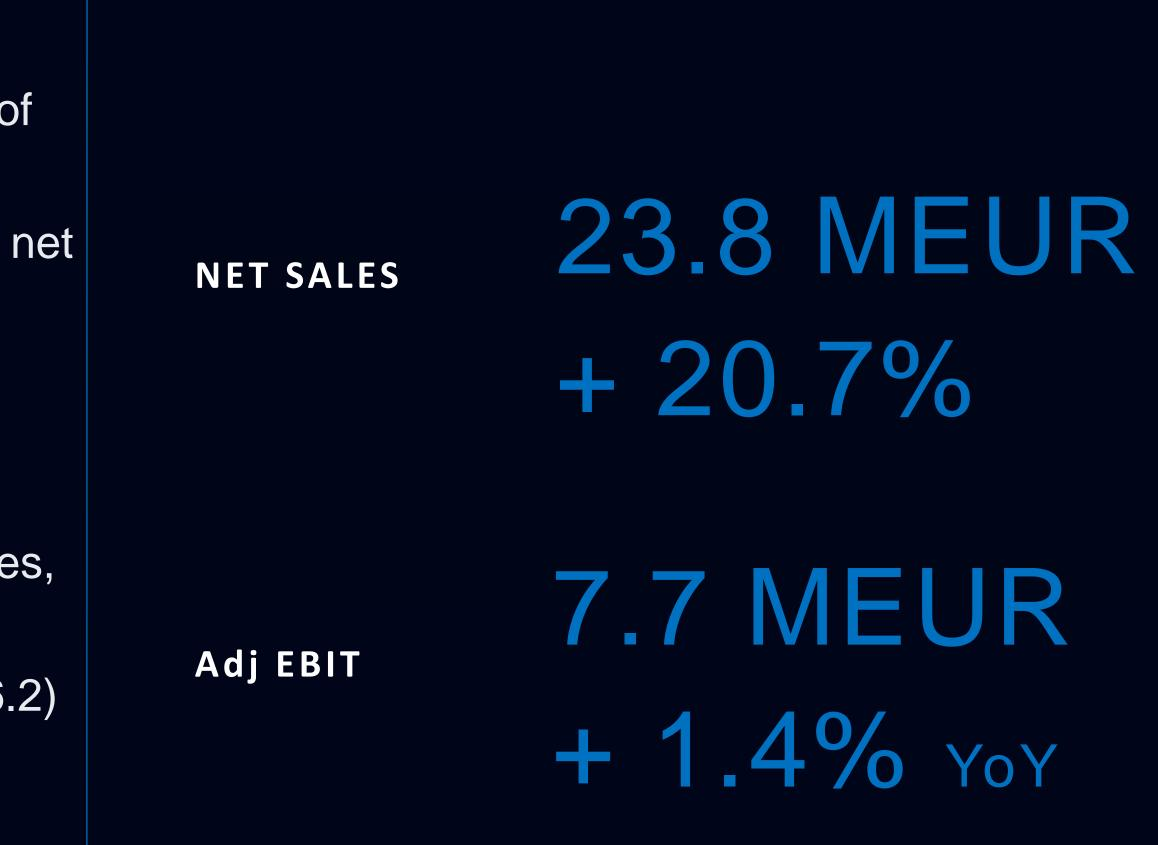






# October – December 2021 highlights

- Net sales totaled EUR 23.8 (19.7) million, an increase of 20.7%
- Operating profit was EUR 7.1 (7.6) million, or 29.9% of net sales, down by 6.8%
  - The EUR 0.6 million impairment of all remaining capitalized development costs of Cutica had a negative impact on the operating result.
- EBITDA was EUR 8.6 (8.3) million, or 36.0% of net sales, up by 3.2%
- Cash flow from operating activities totaled EUR 11.0 (6.2) • million
- EPS, undiluted EUR 0.206 (0.222) ullet

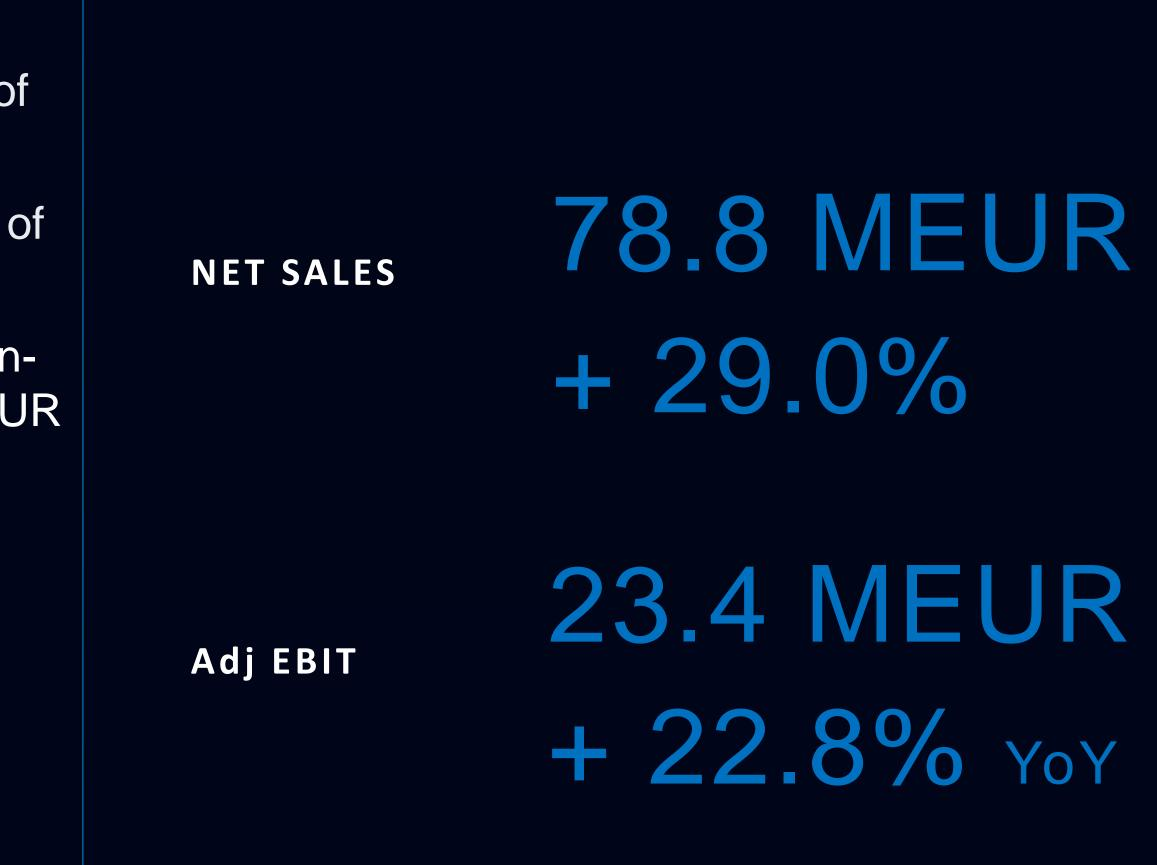






# January – December 2021 highlights An excellent year of strong and profitable growth

- Net sales totaled EUR 78.8 (61.1) million, an increase of 29.0%
- Operating profit was EUR 22.1 (17.1) million, or 28.1% of net sales, an increase of 29.0%
  - Operating profit adjusted for the EUR 0.7 million nonrecurring acquisition costs and the Cutica-related EUR 0.6 million impairment, was EUR 23.4 million, or 29.7% of net sales.
- EBITDA was EUR 25.7 (21.7) million, or 32.7% of net sales, up by 18.6%
- Cash flow from operating activities totaled EUR 21.5 (15.2) million
- EPS, undiluted EUR 0.652 (0.505)







# **Business highlights 2021**

#### **Multi-channel sales**

• As our markets re-opened, our successful multichannel sales approach produced good results in all our key market areas, particularly in the final quarter

#### Imaging

- Sales will grow faster than sales of our tonometers
  - Retinal imaging device market is larger and we have succeeded in gaining market share in all our main markets

#### **Tonometers**

- We anticipate sales volumes returning to the growth trend seen in the years prior to the COVID-19 pandemic
- Over 30 million patient measurements

#### **New openings**

 We gained a foothold in optical retail chains and global customer accounts, which added to our sales in the usually strong end-of-year period

#### Components

• Our capacity to deliver products remained good despite the global component shortages, we expect component shortage challenges to continue during 2022

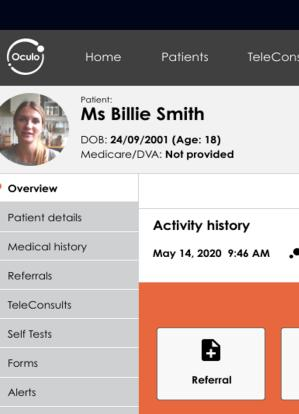




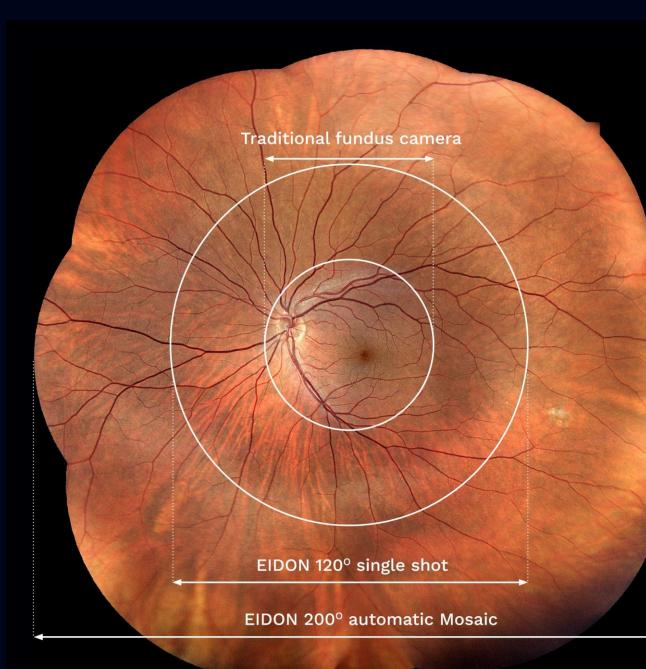
# Product Highlights 2021



A next-generation tonometer iCare HOME2 launch in March 2021



isults Self Test	ts Help	<b>Mr Brent Spiner</b> Your Sight Optoms					
		F	New referral 🔻				
✓ There are no alerts.							
<ul> <li>Patient created</li> </ul>							
I want to start a new							
Eye report	TeleConsult	Care pathway	Self test				



#### In April 2021, the Australian Oculo business was acquired

iCare EIDON Ultra-Widefield Module was launched







# 2021: An excellent year of strong and profitable growth

### **ROBIN PULKKINEN, CFO**



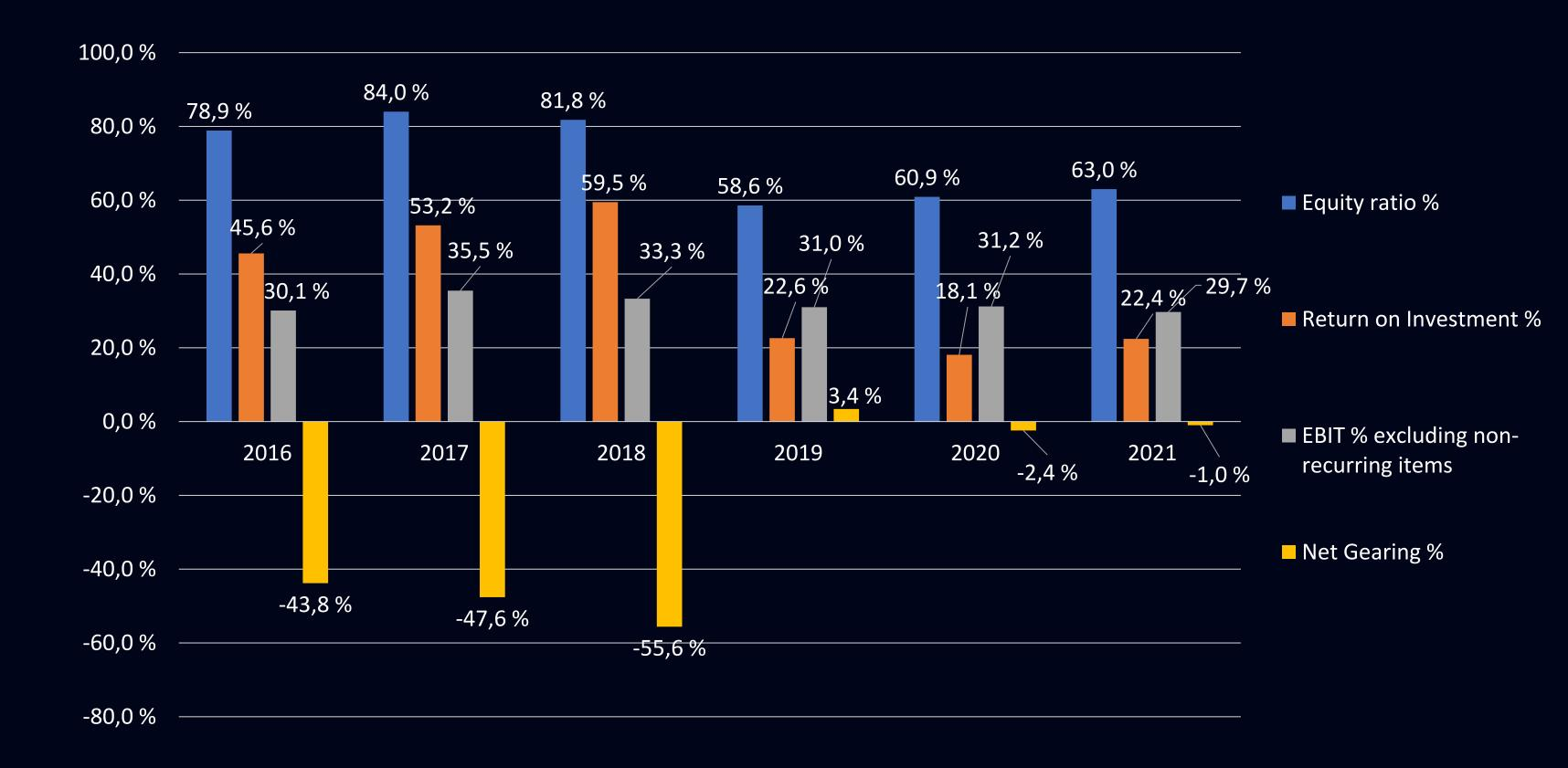
# Key figures, EUR million

	10-12/2021	10-12/2020	Change, %	1-12/2021	1-12/2020	Change, %
Net Sales	23.8	19.7	20.7%	78.8	61.1	29.0%
EBITDA <i>EBITDA-%</i>	8.6 36.0%	8.3 42.1%	3.2% -6.1%	25.7 32.7%	21.7 <i>35.5%</i>	18.6% -2.9%
Adj EBITDA <i>Adj EBITDA-%</i>	8.6 <i>36.0%</i>	8.3 42.1%	3.2% -6.1%	26.4 33.5%	21.7 <i>35.5%</i>	21.7% -2.0%
EBIT <i>EBIT-%</i>	7.1 <i>29.9%</i>	7.6 38.8%	-6.8% -8.9%	22.1 <i>28.1%</i>	17.1 <i>28.1%</i>	29.0% 0.0%
Adj EBIT <i>Adj EBIT-%</i>	7.7 32.6%	7.6 <i>38.8%</i>	1.4% -6.2%	23.4 29.7%	19.1 31.2%	22.8% -1.5%
EPS, undiluted	0.206	0.222		0.652	0.505	
		31.12.2021		31.12.2020	Change, %-point	
Equity ratio-%		63.0		60.9	2.1	
Net gearing-%		-1.0		-2.4	1.4	





# Development of key figures



- Equity ratio has remained strong
- Profitability remained at a good level despite increased investments in software solutions
- Operative cashflow up by 41,5% 2021 vs. 2020
- Net gearing is back to negative after being above 20% positive after the acquisition of Oculo in Q2 2021.
- Loans renegotiated in 2022

REVENIO

# Shareholders 31.12.2021

		No. of shares	%
1	William Demant Invest A/S	3,509,837	13.15%
2	SEB Funds	1,295,568	4.86%
3	Columbia Threadneedle	1,156,515	4.33%
4	Capital Group	792,790	2.97%
5	Vanguard	701,508	2.63%
6	Groupama Asset Management	612,274	2.29%
7	Ilmarinen Mutual Pension Insurance Company	520,000	1.95%
8	BlackRock	410,444	1.54%
9	Nordea Funds	371,113	1.39%
10	TIN Funds	367,869	1.38%

\* Monitor by Modular Finance AB. Compiled and processed ownership data from various public sources, including Euroclear Finland and Morningstar, and from direct shareholder disclosures. While all efforts have been made to secure as updated and complete information as possible, neither Modular Finance nor Revenio Group can guarantee the completeness or accuracy of the data.



## **Financial guidance for 2022**

remain at a good level.



## Revenio Group's exchange rate-adjusted net sales are estimated to grow strongly from the previous year and profitability, excluding non-recurring items, is estimated to



# "We aspire to keep the wonderful world visible for all"

